## Action swivel





## Technical data

**product description** 100SFL - upholstered backrest, Synchro mechanism, sliding seat, seat and backrest

forward tilt

 $105 SFL-mesh\ backrest,\ Synchro\ mechanism,\ sliding\ seat,\ seat\ and\ backrest\ forward\ tilt\\ 110 SFL-upholstered\ backrest,\ Synchro\ mechanism,\ sliding\ seat,\ seat\ and\ backrest$ 

forward tilt, headrest

115SFL - mesh backrest, Synchro mechanism, sliding seat, seat and backrest forward tilt,

headrest

mechanism Synchro SFL - adjustment of seat height, seat/backrest tilt movement synchronising

mechanism with the possibility to adjust the resilience of the backrest to the weight of the

sitting person with additional functions: sliding seat, seat /backrest tilt.

**base** Five-star aluminium base.

Variant:

- chrome (polished aluminium)

armrest Armrest P48PU - height adjustable armrest (range 100 mm) , sliding pad (range +/- 30

mm) with pivot option (30° on each side), polyurethane pad. Armrests P48PU are always

black.

**gas lift** Heavy duty - soft cushion improving comfort of seating.

castors / glides

• Hard castors - for soft floors

• Soft castors - for hard floors

• Teflon glides - universal

**seat** Black plastic cover; cold molded foam - density 80 kg/m3.

\_PDF\_FOOTER

**backrest** Lumbar support element always upholstered in black Softline (SL-18).

Models with backrest upholstered in leather - rear part of back always covered with black

fabric STEP (code 60999). Type of backrest mesh: GZ.

**headrest** Adjustable headrest is always mesh upholstered.


net weight 100SFL - 20,5 kg

105SFL - 20,5 kg 110SFL - 21,5 kg 115SFL - 21,5 kg

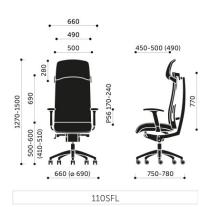
gross weight 100SFL - 25,0 kg

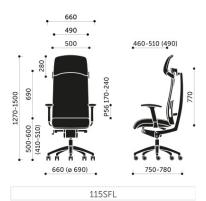
105SFL - 25,0 kg 110SFL - 26,0 kg 115SFL - 26,0 kg

## **Dimensions**









\_PDF\_FOOTER 2/2